

MODA BAKE SHOP





INGREDIENTS

- * 5/8 yard Fabric 1 [9900 200]
 * 3/8 yard Fabric 2 [9900 86] (border 1 and sashing squares)
- * ³/₈ yardsFabric 3 [9900 34] (sashing)
- * 1½ yard Fabric 4 for border*
- * 48 Charms Squares*
- * 4¾ yards backing
- * ½ yard binding

*Moda Charm Packs have 42 squares. Cut 6 additional 5" squares from border 2 fabric.

FREYA'S GEESE QUILT

FEATURING:

Flowers for Freya Linzee Kull McCray


DESIGNED BY:

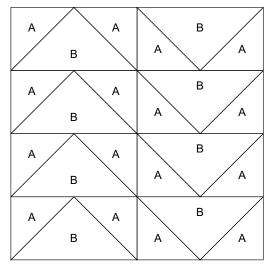
Lisa Calle @vintagemodernquilts

YIELD 42" x 52" quilt

FREYA'S GEESE

Cutting Instructions





FROM FABRIC 1, CUT:

* [A] (192) 2½" squares **FROM FABRIC 2, CUT:**

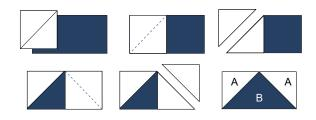
- * (6) 2½" squares
- * (2) 2½" x 38½" Border 1 side strips
- * (2) 2½" x 32½" Border 1 top and bottom strips

FROM FABRIC 3, CUT:

- * (17) 2½" x 8½" sashing strips **FROM FABRIC 4, CUT:**
- * (4) $5\frac{1}{2}$ " x $42\frac{1}{2}$ " Border 2 strips FROM CHARM SQUARES, CUT:
- * [B] (48) 2½" x 4½" rectangles


STEP 1. MAKE FLYING GEESE

Draw a diagonal line on the back of $2\frac{1}{2}$ " Fabric 2 square {A}. Place square right sides together on the right-hand side a $2\frac{1}{2}$ " x $4\frac{1}{2}$ " Fabric 1 rectangle {B}. Sew along the line and trim $\frac{1}{4}$ " away from the seam. Press. Repeat on the left-hand side, creating a flying geese block. Make (48) units measuring $2\frac{1}{2}$ " x $4\frac{1}{2}$ " unfinished.



STEP 2. ASSEMBLE BLOCKS

Join flying geese units to create the block as shown. Make 12.





FREYA'S GEESE

ASSEMBLE THE QUILT

Join blocks with sashing to create quilt center. Add inner borders, sides first and then top and bottom. Add outer borders in the same order. Layer, baste, quilt and bind as desired.

